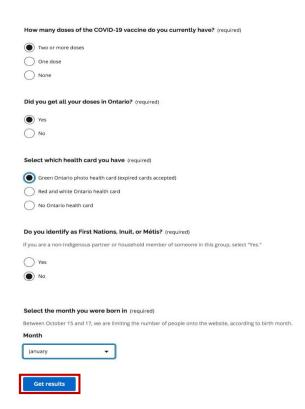


## Step-by-Step Guide to Download the Enhanced Vaccine Certificate

- 1) Go to Ontario.ca/getproof or click HERE.
- 2) Answer 5 questions on this webpage to determine your eligibility to proceed. Below is a sample set of questions and answers. Click "Get Results"



3) Click "Continue" if you are eligible to proceed

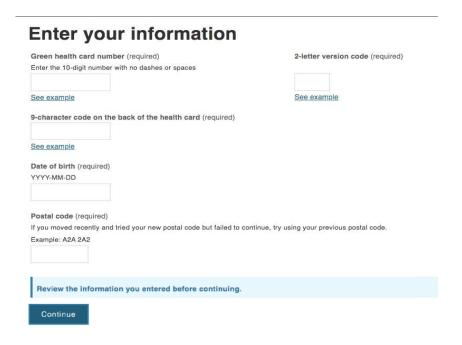
Vision: A leading academic family health team that improves the health of our community

Get your enhanced vaccine certificate online through the provincial website.	
ou will need:	
a green photo heal	Ith (OHIP) card (you will need numbers on both sides of the card, expired cards will be accepted)
a modern web bro	wser (the website is not compatible with Internet Explorer 11 or earlier)
eminder: to access certa onsidered fully vaccinate	ain non-essential businesses and settings, you must wait 14 days after getting your final dose (when you are id).
	Continue 🖸

4) Select the checkbox to accept the "Full Terms of Use"



5) Enter the required information from your health card and postal code

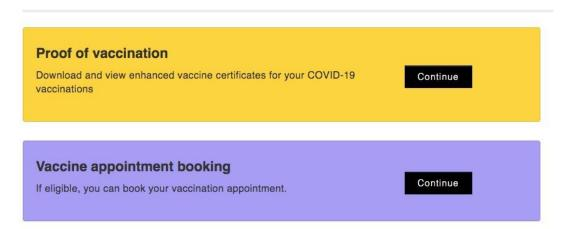


Vision: A leading academic family health team that improves the health of our community

## 6) Click "Proof of vaccination"



## Choose a service



7) Click "Download your enhanced vaccine certificate"

## **Enhanced vaccine certificate**

You will need to provide your proof of vaccination along with an ID to access some businesses and settings.

Download your enhanced vaccine certificate 🗹

Learn more about using your enhanced vaccine certificate. [2]